

Chambersburg, PA Aquatic Facility Study Conceptual Design Selection February 29th, 2016

Presented By: Counsilman-Hunsaker

Counsilman-Hunsaker



- Founded by legendary Indiana University swim coach "Doc" Counsilman
- Leaders in aquatic planning and design since 1970
- Over 1,000 aquatic planning and design projects
- Over 200 aquatic feasibility studies
- Offices in Dallas, Denver, LA, St. Louis

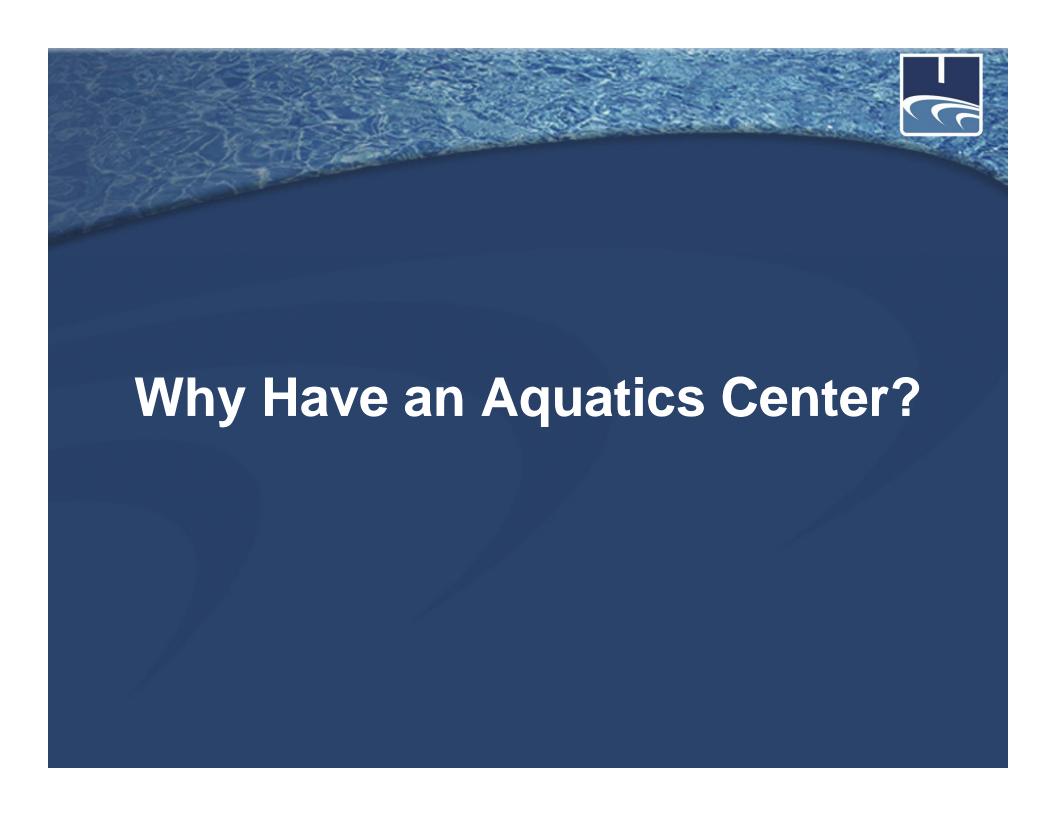




Agenda

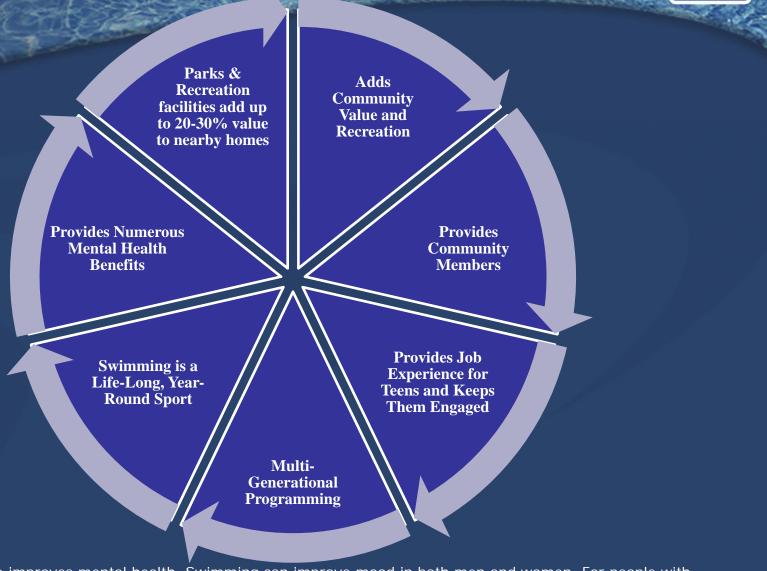


- Why Have an Aquatics Center?
- Aquatic Trends
- Facility Concept
- Operational Overview



Importance of Aquatics





**Water-based exercise improves mental health. Swimming can improve mood in both men and women. For people with fibromyalgia, it can decrease anxiety and exercise therapy in warm water can decrease depression and improve mood. Water-based exercise can improve the health of mothers and their unborn children and has a positive effect on the mothers' mental health.

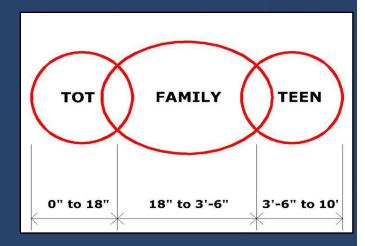


Where We Are Today

National Trends



- Times they are a changing
 - 1950's to 1980's Pools have become functionally and financially obsolete
 - Focus on families not merely competition and kids
 - Pay for play
- The modern outdoor pool
 - Tot areas
 - Family areas
 - Teen areas
 - Learn to swim
 - Spray / Play Areas
- Emphasis on a system-wide approach with both indoor and outdoor aquatic centers to meet needs of all community residents



Types of Aquatic Programming



Aquatic Components

- ✓ Competitive
- ✓ Recreation
- ✓ Instruction
- ✓ Fitness & Therapy











Chambersburg Family Aquatic Center



Multi-purpose leisure pool

- Zero Depth Entry
- Interactive Play Feature
- Lazy River
- 6-25 Yard Lanes
- Waterslides
- Crossing Activity

Tot Pool

- ADA Ramp Entry
- Interactive Play Equipment
- Tot slide

Sprayground

- Interactive Play Equipment
- Moveable Fence to Provide Extended Season Operation!



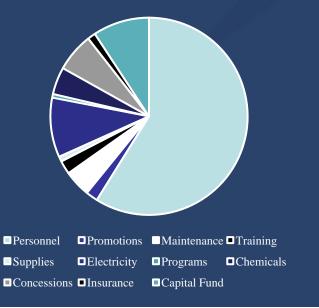


Financial Overview



- Up to 60 % of the operating expense for an aquatic facilities can be labor.
- National pool operations trends:
 - 60% operate at a loss
 - 38% operate at breakeven (+/- 5%)
 - 2% cash flow

Expenses		
Personnel	\$176,772.00	58.88%
Promotions	\$5,919.00	1.97%
Maintenance	\$13,099.00	4.36%
Training	\$6,698.00	2.23%
Supplies	\$2,498.00	0.83%
Electricity	\$29,330.00	9.77%
Programs	\$1,775.00	0.59%
Chemicals	\$13,451.00	4.48%
Concessions	\$19,004.00	6.33%
Insurance	\$3,935.00	1.31%
Capital Fund	\$27,762.00	9.25%
	\$300,243.00	100.00%



Financial Sustainability



- For the most part operational expenses are fixed
- Financial sustainability depends on revenue and taking an entrepreneurial approach
- Limited Funds, requires flexibility and a willingness to take risks
- Funding Sources
 - Fee Generation
 - General Fund / Endowment
 - Grants

Revenue Potential



- Annual/Seasonal Passes
 - Individual
 - Child
 - Family
- Daily Admissions
 - Adult and Child
 - Scholarship / Discounts
- Rentals
 - Birthday Party Pavilions
 - Family Cabanas
 - Corporate Family Buyouts
- Programming
- Swim Team

